
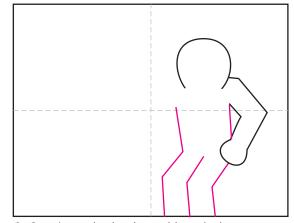
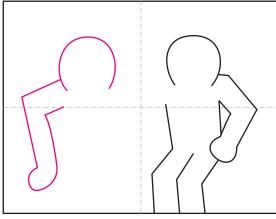
Draw like Keith Haring



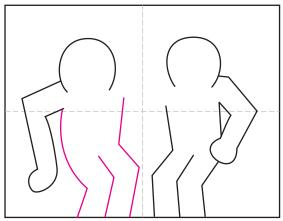
1. Draw a head and attached arm.



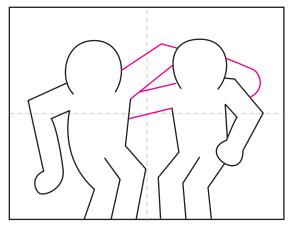
2. Continue the body and legs below.



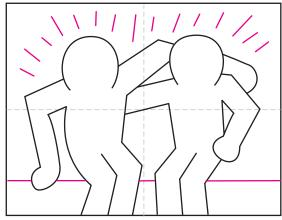
3. Draw the other head and attached arm.




4. Add the body below.




5. Draw the remaining arms around each other.




6. Add a ground line and radiating lines above.



7. Trace with a thick black marker.



8. Trace again to thicken, and add spots.



9. Color with solid bright colors.

